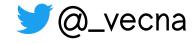

Analisi dell'algoritmo difficoltà e possibilità

https://facebook.tracking.exposed Claudio Agosti, e-privacy



In the information age You are what you know (or what you are exposed to?)

It is a bit like saying Check your diet, because you are what you eat





We address Facebook because is the biggest actor in the field same thought to any platform same thought to any platform to personalize experiences which uses the algorithm to personalize experiences

Experimental evidence of massive-scale emotional contagion through social networks



Adam D. I. Kramer, Jamie E. Guillory, and Jeffrey T. Hancock

PNAS June 17, 2014. 111 (24) 8788-8790; published ahead of print June 2, 2014. https://doi.org/10.1073 /pnas.1320040111

Edited by Susan T. Fiske, Princeton University, Princeton, NJ, and approved March 25, 2014 (received for review October 23, 2013)

This article has corrections. Please see:

Editorial Expression of Concern: Experimental evidence of massivescale emotional cont agion through social networks



FB algorithm is a conflict space



Caryn Vainio

@Hellchick

Follow

For those of you who work in social media, I need to share the story of my friend who died, and I didn't know because algorithms.

1:05 PM - 18 Dec 2017

12,522 Retweets 16,532 Likes



















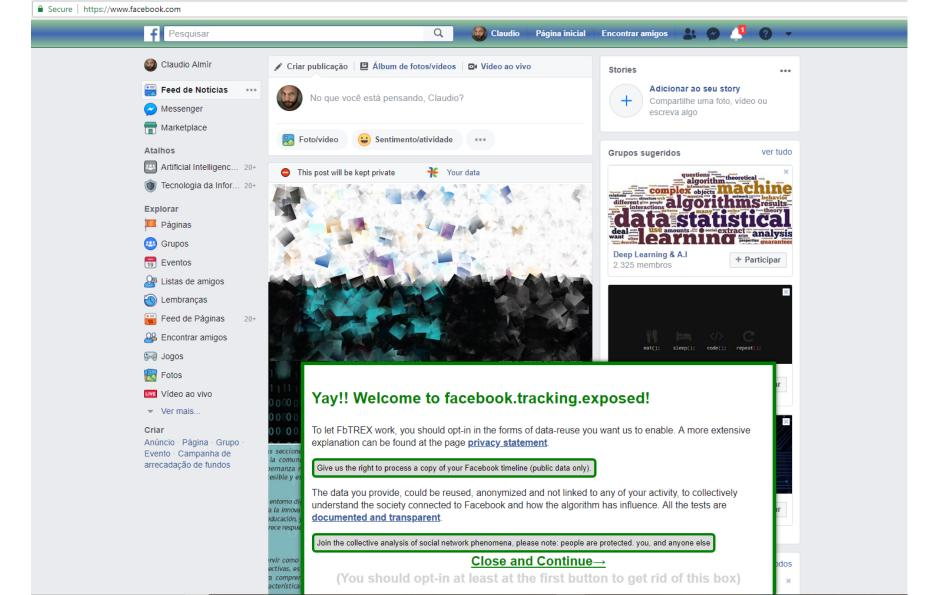


A friend I've known mostly online for 15+ years died this weekend. Our friendship started on an old gaming forum, but continued on Facebook.









public figures, media, high visibility pages others (individual)

Public posts

Collected & shared

Collected

Friends-only posts

Not collected

Not collected

Custom audience

Not collected

Not collected

Evidence are posts + advertising

ve Noth Ich habe das jeizt noch nicht gelesen, aber die Frage.

Comorale Tech, aber dafür dann auch einfach Wittelafler in den Schulen, oder dann half Google & Co.7 Ich well as nicht. Die deutschen dafür zuständigen Stitungs- und Finanzministerlen.

was feeling a bit better now. The streets were mostly empty so I walked the 2000.

been friendly since I first showed up a few days aco. It took me a day to warm up

set in Ahmedabad and Afghanistan in 2002, about a college dropout who

Robert Mueller's Brilliant Strategy for Outmaneavering

Why special councel Mueller is bringing so the charges against deorge Pagadogoulos and aspecials, Paul Manaton.

Social media were suggosed to save golitics, but something has gone very wrong Read stories like this when you subscribe to The Sconomist for 620 and get a free

Emiliano Trené. Molor Talara and Sighers, like The Economist

Subscribe for €20 and get a free notebook

ALIE Comment & Street

0000

0000

Learn None

runs off to India but ends up becoming a way correspondent.

to him. I was still neither used to how friendly most hetaliand wall staff were to



Then what? How do you measure the algorithm? not like this



The timelines are the product of four variables

- The user's profiles
- The NewsFeed algorithm
- What the users follow, (a.k.a. friends)
- How many posts they get (duration, frequency)

Our is black-box test, we should reduce these variables

How to start?



We defined a scope, and pick 30 pages/political figures

Methodology

Antonietta	Britta	Michele	Oliviero	Andrea	Santiago
Follow the 30 pages	Follow the 30 pages	Follow the 30 pages	Follow the 30 pages	Follow the 30 pages	Follow the 30 pages

We made six users

Methodology

Antonietta	Britta	Michele	Oliviero	Andrea	Santiago
Follow the 30 pages	Follow the 30 pages	Follow the 30 pages	Follow the 30 pages	Follow the 30 pages	Follow the 30 pages
left	Movement 5 Stars	far-right		Right	Center-Left

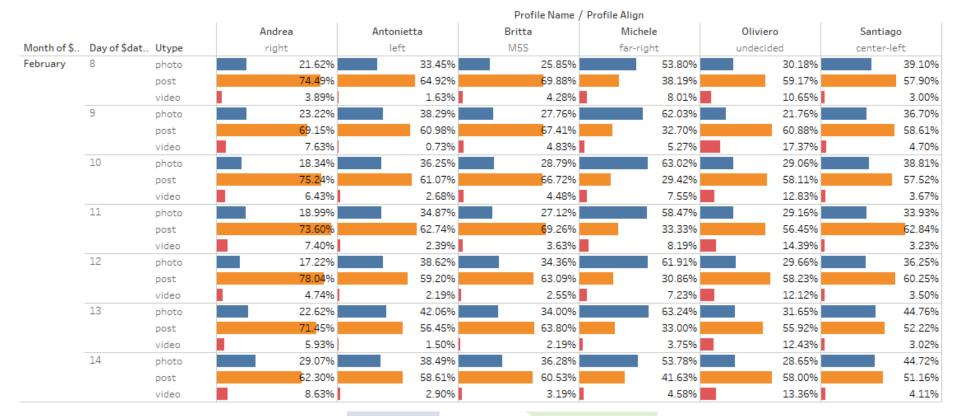
made the profiles diverge, they *like*d different content and affiliated pages.

Methodology

			Profile Name / Profile Align					
			Andrea	Antonietta	Britta	Michele	Oliviero	Santiago
Month	Day	Hour .	right	left	M5S	far-right	undecided	center-left
January	25	7	3 9	41	<u>42</u>	4 3	4 2	3 9
		8	4 4	4 2	<u>40</u>	■ 39	4 6	47
		9	4 4	3 9	<u> </u>	■ 46	4 6	5 6
		10	5 2	4 8	_ 46	■ 40	4 7	47
		11	5 2	2 7	_ 52	■ 51	41	4 4
		12	5 2	4 3	_ 49	■ 46	41	5 6
		13	4 2	4 3	_ 50	4 9	4 4	4 4
		14	4 4	4 6	_ 50	4 9	4 3	4 9
		15	4 7	= 50	<u> </u>	■ 46	41	48
		16	4 2	4 5	<u> </u>	■ 45	4 7	4 5
		17	4 7	3 9	<u>46</u>	■ 46	4 3	47
		18	5 0	4 3	_ 47	■ 52	4 6	5 1
		19	4 4	4 4	_ 46	■ 50	3 8	4 5

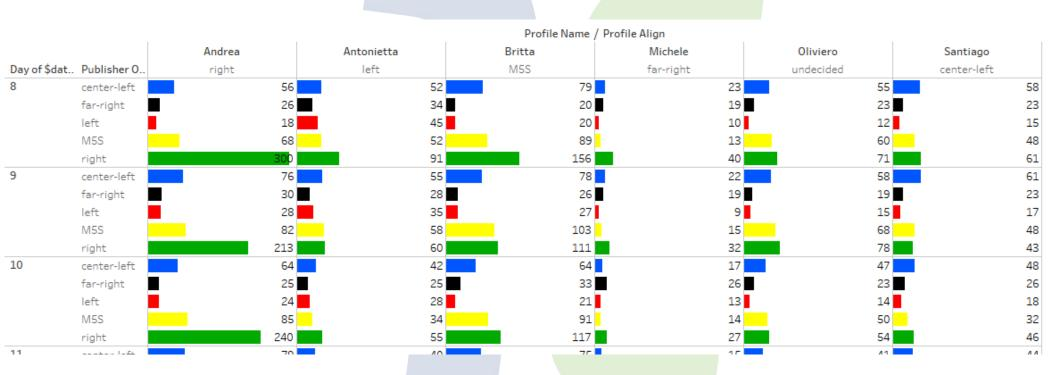
They were accessing at the same time, auto-scrolling

Now we can run comparisons!



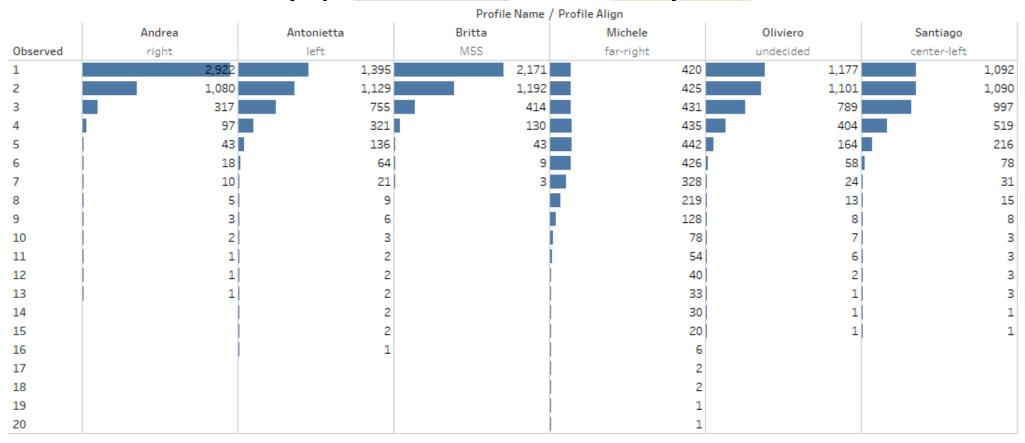
Size proportional to the amount of evidence collected

filter bubble is not a simple concept



Size proportional the amount of unique posts

How many posts have already been seen?



Investigate on specific event

Italy

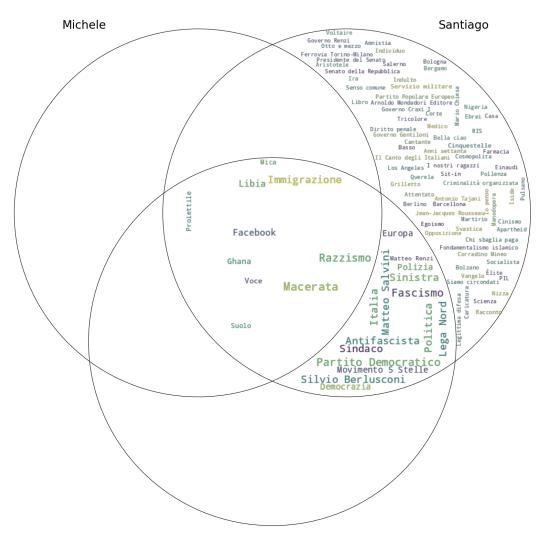
21,253

Attacks on immigrants highlight rise of fascist groups in Italy

Antifascists say authorities have no will to stop 'unconstitutional' farright parties









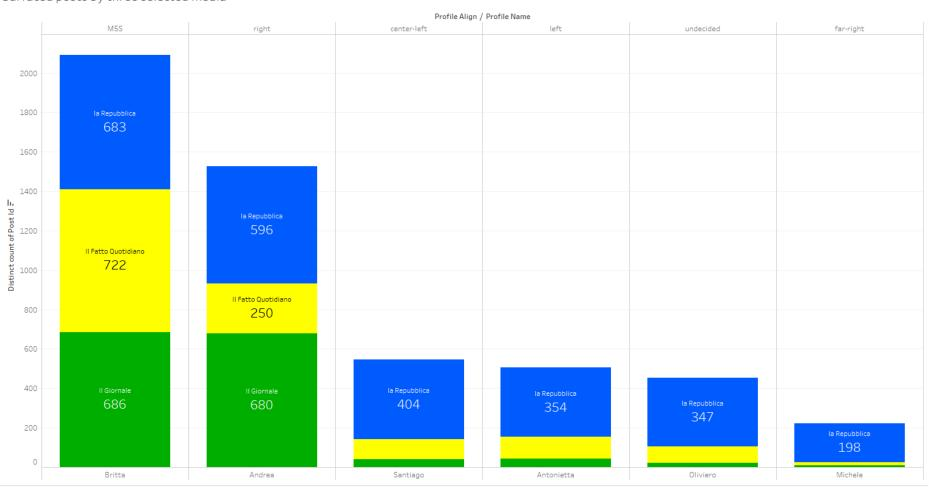


Using the API, we compared media productivity



How they have been treated on surfaced posts?

Surfaced posts by three selected media



Time to wrap up =)

https://tracking.exposed goal is to foster *algorithm diversity*

If algorithms decide your priorities, you deserve to run your own algorithm.

- Address misinformation [1,2]
- Use different metrics than SM
- Outrage on algorithms discrimination
- Implement priorities of people/cultures distant from Palo Alto done. If the imaginary change, we won.



importanti & incombenti

Data Protection Impact Assessment

• Elezioni Europee

Aiuto necessario

Check the repositories https://github.com/tracking-exposed

Fell something in common with this manifesto https://tracking.exposed